Ground anchors

Thank you very much for choosing a Sport-Thieme product!


Please read the instructions fully before you assemble the equipment, so you can enjoy the product and s We are happy to answer any questions you may have.

1. Scope of delivery

2x Ground anchor

2x Hexagon socket screw DIN 933, M10 x 140mm

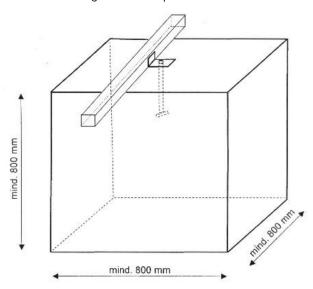
2x Washer DIN 9021, Ø 10.5mm x 30mm



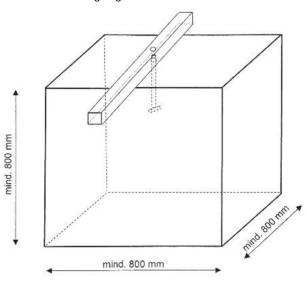
2. Installation

a) Concrete anchor, thread facing upwards. The upper end of the anchor has to be flush with the upper edge of the flooring material.

Ground anchoring with welded plate:



Ground anchoring at ground tube:



- b) For each ground anchoring we recommend foundations of at least 800 x 800mm, depth 800mm. Depending on size and execution of the goal as well as on local possibilities the foundations can be linked.
- c) Do not use an accelerating admixture or antifreeze as these may cause damages of the anchors and thus becoming a security risk.
- d) The number of necessary anchors and their positions refer to the equipment to be fixed (i.e. number of plates/fixing points at the goal and the distance between them).
- After setting of concrete place plate/fixing point of the goal upon the thread, add washer DIN 9021 Ø 10.5 x 30mm and machine screw DIN 933 M10 x 140 and tighten it with a socket wrench (not part of the delivery).

